
This article was downloaded by: [Universidad de Navarra]

On: 1 July 2010

Access details: *Access Details:* [subscription number 908172610]

Publisher Taylor & Francis

Informa Ltd Registered in England and Wales Registered Number: 1072954 Registered office: Mortimer House, 37-41 Mortimer Street, London W1T 3JH, UK



Philosophical Magazine

Publication details, including instructions for authors and subscription information: http://www.informaworld.com/smpp/title~content=t713695589

Kinetics versus thermodynamics in materials modeling: The case of the divacancy in iron

F. Djurabekova^{ab}; L. Malerba^a; R. C. Pasianot^{cd}; P. Olsson^e; K. Nordlund^b
^a Structural Materials, Institute of Nuclear Materials Science, SCK•CEN, B-2400 Mol, Belgium ^b
Helsinki Institute of Physics and Department of Physics, University of Helsinki, Finland ^c Depto.
Materiales, CAC-CNEA, 1650 San Martín, Pcia. Buenos Aires, Argentina ^d CONICET, 1033 Buenos Aires, Argentina ^e Dept. MMC, EDF-R&D, 77818 Moret-sur-Loing, France

First published on: 28 April 2010

To cite this Article Djurabekova, F. , Malerba, L. , Pasianot, R. C. , Olsson, P. and Nordlund, K.(2010) 'Kinetics versus thermodynamics in materials modeling: The case of the di-vacancy in iron', Philosophical Magazine, 90: 19, 2585 — 2595, First published on: 28 April 2010 (iFirst)

To link to this Article: DOI: 10.1080/14786431003662515 URL: http://dx.doi.org/10.1080/14786431003662515

PLEASE SCROLL DOWN FOR ARTICLE

Full terms and conditions of use: http://www.informaworld.com/terms-and-conditions-of-access.pdf

This article may be used for research, teaching and private study purposes. Any substantial or systematic reproduction, re-distribution, re-selling, loan or sub-licensing, systematic supply or distribution in any form to anyone is expressly forbidden.

The publisher does not give any warranty express or implied or make any representation that the contents will be complete or accurate or up to date. The accuracy of any instructions, formulae and drug doses should be independently verified with primary sources. The publisher shall not be liable for any loss, actions, claims, proceedings, demand or costs or damages whatsoever or howsoever caused arising directly or indirectly in connection with or arising out of the use of this material.



Kinetics versus thermodynamics in materials modeling: The case of the di-vacancy in iron

F. Djurabekova^{ab*}, L. Malerba^a, R.C. Pasianot^{cd}, P. Olsson^e and K. Nordlund^b

^aStructural Materials, Institute of Nuclear Materials Science, SCK•CEN, Boeretang 200, B-2400 Mol, Belgium; ^bHelsinki Institute of Physics and Department of Physics, University of Helsinki, P.O. Box 43, FIN-00014, Finland; ^cDepto. Materiales, CAC-CNEA, Avda. Gral. Paz 1499, 1650 San Martín, Pcia. Buenos Aires, Argentina; ^dCONICET, Avda. Rivadavia 1917, 1033 Buenos Aires, Argentina; ^eDept. MMC, EDF-R&D, Les Renardiéres, 77818 Moret-sur-Loing, France

(Received 24 March 2009; final version received 25 January 2010)

Monte Carlo models are widely used for the study of microstructural and microchemical evolution of materials under irradiation. However, they often link explicitly the relevant activation energies to the energy difference between local equilibrium states. We provide a simple example (di-vacancy migration in iron) in which a rigorous activation energy calculation, by means of both empirical interatomic potentials and density functional theory methods, clearly shows that such a link is not granted, revealing a migration mechanism that a thermodynamics-linked activation energy model cannot predict. Such a mechanism is, however, fully consistent with thermodynamics. This example emphasizes the importance of basing Monte Carlo methods on models where the activation energies are rigorously calculated, rather than deduced from widespread heuristic equations.

Keywords: Kinetic Monte Carlo; di-vacancy; vacancy cluster; diffusion; metals

1. Introduction

The microstructure and microchemical evolution in materials subjected to irradiation depends largely on the kinetics of thermally activated processes occurring at the atomic scale. Kinetic Monte Carlo (KMC) numerical methods are especially suitable for modeling the evolution of complex systems, when a large number of such processes are possible [1,2]. They are, therefore, nowadays widely used, especially to treat problems of phase separation or damage evolution in materials subjected to annealing or irradiation [3–9]. However, they require the precise knowledge of all involved activation energies, for all possible processes. The correct, on-the-fly evaluation of these energies, in such a way that the computational model is accurate, while remaining applicable in practice, is far from being a trivial problem. Even

^{*}Corresponding author. Email: flyura.djurabekova@helsinki.fi

in the long studied case of atomic species redistribution in alloys via the vacancy diffusion mechanism [3,6–8,10] the energy barrier not only depends on the type of atom, but is also a complicated and *a priori* unknown function of the local atomic configuration [11]. Many heuristic approaches based on total energy calculations have been traditionally used [10,12] to allow at least partly for this dependence. The total energy of the system is calculated using either an empirical interatomic potential (EIP) [6], or pair interaction energies fitted either to an EIP [3,7] or to density functional theory (DFT) calculations [8,9], often using a broken bond scheme [3,7,9]. The main concern of these approaches is to ensure that the transition rates respect the detailed balance [2], so as to be thermodynamically consistent. Often, for these conditions to be fulfilled, the characteristic energies of the relevant thermally-activated processes are explicitly correlated to energy differences between initial and final local equilibrium states [6,8,10].

However, the fact that a certain state is thermodynamically favored does not necessarily mean that it is going to appear faster or more often than less favored ones. The broken bond scheme, in which the activation energy is obtained as the difference between saddle point and initial energies, both expressed in terms of pair interactions [3,7–9], does attempt to be more realistic. Nonetheless, being based on a rigid lattice pair energy scheme, it remains a strongly simplified approach [11].

One way of improving the accuracy of an atomistic KMC (AKMC) model in the sense discussed here is to feed it with activation energies rigorously calculated as functions of the local atomic configuration using, for example, an EIP, or DFT methods. If the number of involved energies is limited, this can be done by pre-tabulating all possibilities [13,14]; if it is combinatorially large, advanced regression methods with good predictive capability (e.g. artificial intelligence) may be used [11,15,16]. In models of this type, thermodynamics does not appear explicitly in terms of binding energies, energy differences between states or favored kinetic paths towards lower energy states. It is, instead, "hidden" in the difference between activation energies of direct and inverse processes, i.e. the energy difference between an initial state A and a final state B can be obtained as difference between the barrier from A to B and the barrier from B to A.

In this letter, we present an application of such an AKMC model for the apparently simple case of the migration of a di-vacancy in iron to illustrate the fact that energy barriers do not always correlate with energy differences between initial and final state, as previously pointed out for the simpler case of a monovacancy [11,17]. We choose to study this particular case since di-vacancies in iron (and probably in all or most bcc metals) are most stable in 2nn configuration, as consequence positron annihilation does not allow di-vacancies to be distinguished from single vacancies [18]. Thus, there is a lack of experimental data on di-vacancies in iron and this is in itself a motivation for our work. At the same time, iron is a material of primary importance for applications, within and without the nuclear industry, which is why a number a of EIPs to be compared exist. We show that the activation energies do not necessarily correlate with the energy difference between the involved local equilibrium states and may increase the frequency of appearance of states that are not necessarily the thermodynamically most favored ones. Nonetheless, the model does respect thermodynamics, as is demonstrated by solving the corresponding master equations, which can be explicitly shown to embody Boltzmann's statistics (its stationary solution is thermodynamic equilibrium) [19], and comparing it to the AKMC simulation results. We also show, however, that even in a DFT framework, relatively small differences between activation energies may appear, depending on the used approximation, with consequences that may be non-negligible *a priori*. In particular, our study reveals that the migration mechanism for the di-vacancy in iron is more complex than one would intuitively deduce from simple di-vacancy stability considerations. Such a mechanism cannot be predicted by a model that explicitly couples activation energies and energy differences between local equilibrium states and requires an atomic-level study to be clearly identified.

2. Methodology

KMC methods determine the evolution of a system by stochastically choosing events whose probabilities are given in terms of frequencies. The latter are written using the classical transition-state-theory expression for the frequency of thermally activated phenomena: $\Gamma = \nu e^{-E_a/k_B^T}$, where k_B is Boltzmann's constant, T the absolute temperature, ν the attempt frequency (here considered constant and equal to $6 \times 10^{12} \,\mathrm{s}^{-1}$), and E_a the activation energy. The associated time is estimated using the residence time algorithm [20]. In our case, E_a corresponds to the energy barrier for the exchange of a vacancy with a neighboring atom. The possible states of the cluster were defined by the mutual distance between the two vacancies, in terms of nearest neighbor (nn) shells. There are five possible states of the bound configurations of a di-vacancy: 1nn, 2nn, 3nn, 4nn, and 5nn. The possible states and transitions are pictorially represented in Figure 1. Three transitions, namely $3nn \to \infty$, $4nn \to \infty$, and $5nn \to \infty$, lead to di-vacancy splitting. The energy barriers for all possible transitions were calculated by the drag method [21] using (for a check of trends) four widely used EIPs, denoted here as: AB [22], MH [23], AM [24], and DD [25]. For these simple transitions, the drag method has been checked to provide the same results as the nudged-elastic band method (NEB) [26]. All the

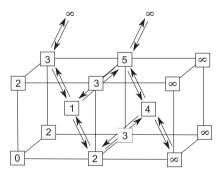


Figure 1. Different possible di-vacancy states and transitions. 0 is the position of the first vacancy; different states are obtained depending on the location of the second one. ∞ positions correspond to a dissociated di-vacancy. Transitions are possible only via the exchange of the given vacancy with a nearest neighbor atom (e.g. $1 \rightarrow 2$).

classical potential calculations were carried out with the DYMOKA code [27]. The corresponding DFT calculations were performed in two different ways, namely using pseudopotentials generated both within the projector augmented wave (PAW) approach [28] and in the form of ultrasoft pseudopotentials (USPP) [28-30], as implemented in the Vienna ab initio simulation package (VASP) [31]. The USPP formalism can be derived from the PAW formalism by linearization. In general, the USPP method does not describe transition metals and magnetic systems as well as the PAW method does. However, a large amount of DFT data found in the literature concerning Fe, and impurities in it, have in fact been obtained in the USPP approximation [32–35] and used to parametrize AKMC models [8]. All calculations were spin polarized and the exchange correlation functional used was the generalized gradient approximation [36] with the Vosko-Wilk-Nusair correlation interpolation [37] for the PAW approach. The barriers were calculated using the nudged elastic band method [26] implemented in VASP on supercells of 128 bcc sites at constant volume conditions. The reciprocal space was sampled with 27 k-points according to the method by [38]. The plane wave energy cutoff was 300 eV for PAW and 240 eV for USPP. The convergence using these parameters has been reported previously [32,39].

3. Results and discussion

Figure 2 shows the schematic energy landscape, according to the AKMC model, of di-vacancy states and transitions along the path connecting two dissociated states through, in order, 5nn, 1nn, 2nn, and 4nn states. The dissociated state is the reference, i.e. has zero energy. According to all used model Hamiltonians, there are three bound states, namely (in order of increasing binding) 4nn, 1nn, and 2nn.

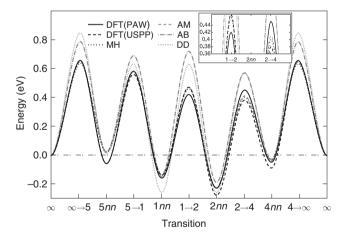


Figure 2. Schematic energy landscape (as implemented in the MC model) of di-vacancy states and transitions along an ideal path between two dissociated states (zero energy), according to different EIPs and DFT approximations. The bound states have negative energies.

DFT predicts also the 5nn state to be bound (no EIP grasps this feature). According to USPP calculations, 1nn and 4nn states are almost equal in energy, while all EIPs and PAW calculations predict 1nn to be more strongly bound. Yet, all EIPs favor the transition from the 2nn ground-state to 4nn over the transition to 1nn. Interestingly, the same result, though unnoticed, was also obtained with a pair potential for iron in a work published almost 40 years ago [40]. We also obtained the same trend using two other EIPs for Fe, from [41] and from [42]. Finally, this result is also provided by DFT(USPP) calculations. Conversely, according to DFT(PAW), both transitions are almost equally probable. Thus, all tested EIPs favor a transition to a less strongly bound, and therefore thermodynamically less favored, state. In DFT, the situation is smoothed: with USPP two energetically equivalent states are reached with different frequency, while with PAW two states of different stability are reached with essentially the same frequency. Regardless of the method differences, most important for the conclusions of the current work is that in no case is the energy barrier correlated with the energy difference between states, in agreement with [11,17]. Of all EIPs, the one globally providing the closest results to DFT is AM (or, almost indifferently, MH) and was therefore used for the comparative studies.

The AKMC simulations were performed with pre-tabulated energy barrier values [13], calculated as described above. The di-vacancy was always introduced in the simulation box in 2nn state, which is the most stable according to all used model Hamiltonians. The cluster was considered to exist so long as the two vacancies did not part beyond 5nn distance. The simulation was repeated 50 times at different temperatures between 250 K and 500 K. The migration properties of the di-vacancy were studied in detail, by monitoring the visited configurations, their frequency, the time spent in each of them and the total lifetime of the complex, as well as its mean free path before dissociation. The effective migration and dissociation energies of the di-vacancy were obtained as slopes of the corresponding Arrhenius plots for the diffusion coefficients and lifetimes calculated with barriers from different EIPs, as well as from USPP and PAW DFT calculations (Table 1). In addition, for comparison the same type of simulation was also performed by estimating the energy barriers with the heuristic equation proposed in [6] and used, e.g. in [12]:

$$E_{\rm b} = E_0 + \frac{E_{\rm f} - E_{\rm i}}{2},\tag{1}$$

Table 1. Migration $E_{\rm m}$ and dissociation $E_{\rm d}$ energies as well as their intercepts with the y-axis D_0 and τ_0 of di-vacancy in α -Fe obtained by AKMC method using pre-tabulated barriers from the different EIP's and DFT varieties (see text). AM,Eq.(1) denotes the results, where the barriers were assessed at each AKMC step (rigid lattice) from Equation (1).

EIP	E _m (eV)	$D_0 \times 10^{-3}$ (cm ² /s)	$E_{\rm d}$ (eV)	$\tau_0 \times 10^{-15}$ (s)
PAW USSP AB [22] DD [25] AM [24] AM,Eq.(1)	0.66 ± 0.06 0.68 ± 0.09 0.75 ± 0.08 0.84 ± 0.07 0.63 ± 0.06 0.64 ± 0.08	3.6 ± 0.74 3.8 ± 1.0 1.54 ± 0.45 2.09 ± 0.56 2.9 ± 0.6 1.6 ± 0.5	0.81 ± 0.07 0.82 ± 0.09 0.92 ± 0.1 1.1 ± 0.09 0.82 ± 0.07 0.83 ± 0.07	9.16 ± 2.2 11.5 ± 3.4 7.15 ± 2.7 9.45 ± 3.6 7.71 ± 1.8 14 ± 3.4

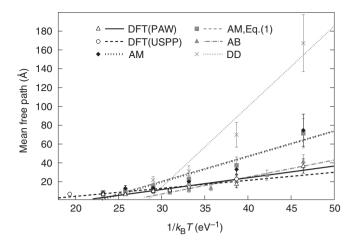


Figure 3. Mean free paths of di-vacancy against inverse temperature. The lines are guides to the eye.

where E_i and E_f are, respectively, the total energy before and after the vacancy jump, calculated on rigid lattice at each AKMC step using the AM potential. E_0 is a constant barrier, customarily assumed to equal the single vacancy migration energy in bcc-iron. The latter was calculated to be $0.63 \, \text{eV}$ with the drag method using the AM and MH potentials. The barriers calculated from the different EIPs and DFT varieties provide different mean free paths of the di-vacancy, consistently with the different dissociation and migration energies predicted. Despite the fact that the DD EIP gives the highest effective migration energy for the di-vacancy, the even higher barrier for dissociation from the 4nn state (Figure 2) allows the di-vacancy to ramble the longest distance during its lifetime (Figure 3).

Figure 4 shows the occupation statistics of di-vacancy states $N_i/(N_2(n_{AKMC}=0))$ versus AKMC steps according to AM-calculated barriers (Figure 4a) and estimated from Equation (1) (Figure 4b), obtained as average over 50 different simulations at 300 K. Here N_i is the number of simulations in which the di-vacancy was found in the inn state at each AKMC step, n_{AKMC} , and $N_2(n_{AKMC} = 0) = 50$ the total number of simulations (every di-vacancy starts from the 2nn state). The curves tend to zero due to the eventual dissociation of all di-vacancies. Consistently, with the energy landscape of Figure 2, 2nn and 4nn states are by far the most often observed ones. This means that the di-vacancy migrates by oscillating between 2nn and 4nn states rather than 2nn and 1nn (Figure 4a). What would be intuitively expected, knowing that the 1nn state is more strongly bound than 4nn, is that, on the contrary, while migrating the di-vacancy should oscillate between 2nn and 1nn states. The latter mechanism, which is the only one that has been considered even in recent DFT investigations [4], is, not surprisingly, predicted by an AKMC model in which Equation (1) is used (Figure 4b). Here the presence of 2nn and 1nn states is very clear while the 4nn state hardly ever appears.

A different migration mechanism should imply, in principle, also different effective migration and dissociation energies and, therefore, a different effect on mass

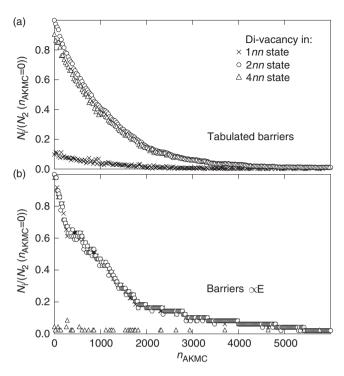


Figure 4. Occupation statistics of three bound di-vacancy states (1nn, 2nn, and 4nn) visited by one di-vacancy at each AKMC step during its diffusion migration. The di-vacancy always starts from 2nn state. The statistics was defined by 50 simulations at 300 K using (a) pre-tabulated barriers and (b) barriers from Equation (1), both with the same potential.

transportation in metal alloys of interest due to the thermal diffusion. Although we do observe differences between the diffusion parameters assessed from AKMC simulations with tabulated barriers and with barriers obtained from Equation (1), this difference is surprisingly small. The involved energy values are rather similar as there is an accidental compensation between predicted migration energies and binding energies in rigid lattice (Equation (1)) with the AM potential. However, we emphasize that in different circumstances (no rigid lattice, different EIP) this similarity will most likely vanish, and hence it is important to know the true mechanism of cluster migration.

The observed counterintuitive di-vacancy migration mechanism is a direct consequence of the values of the energy barriers. The question to be answered is whether the 2nn-4nn mechanism is consistent with thermodynamics, because Figure 4a may wrongly lead to the conclusion that Boltzmann's statistics is violated, if a higher energy state is occupied much more often than a lower energy state. To answer this question it is necessary to trace the probability density of states as a function of time, instead of AKMC steps, since the residence time in the different states is different, regardless of how often they appear. This is obtained in a natural way by solving the master equation system that governs the process [1,2]. Note that we are solving here the master equation for an open system, consistent with the

AKMC simulations (where we start the simulations from a di-vacancy and we stop collecting data when the di-vacancy dissociates):

$$\begin{cases} \frac{\mathrm{d}C_{1}}{\mathrm{d}t} = K^{21} \cdot C_{2} + K^{31} \cdot C_{3} + K^{51} \cdot C_{5} \\ -(K^{12} + K^{13} + K^{15}) \cdot C_{1} \end{cases}$$

$$\frac{\mathrm{d}C_{2}}{\mathrm{d}t} = K^{12} \cdot C_{1} + K^{42} \cdot C_{4} - (K^{21} + K^{24}) \cdot C_{2}$$

$$\begin{cases} \frac{\mathrm{d}C_{3}}{\mathrm{d}t} = K^{13} \cdot C_{1} + K^{43} \cdot C_{4} - (K^{31} + K^{34} + K^{3\infty}) \cdot C_{3} \end{cases}$$

$$\frac{\mathrm{d}C_{4}}{\mathrm{d}t} = K^{24} \cdot C_{2} + K^{34} \cdot C_{3} + K^{54} \cdot C_{5}$$

$$-(K^{42} + K^{43} + K^{45} + K^{4\infty}) \cdot C_{4}$$

$$\frac{\mathrm{d}C_{5}}{\mathrm{d}t} = K^{15} \cdot C_{1} + K^{45} \cdot C_{4} - (K^{51} + K^{54} + K^{5\infty}) \cdot C_{5}.$$

Here C_i (i=1,2,...,5) denote the probability density of di-vacancies in the *inn* state at a given time. The solution of the equations was obtained with the initial condition: $C_2=1$ and $C_1=C_3=C_4=C_5=0$ at 300 K. The K^{ij} coefficients are defined as

$$K^{ij} = k^{ij} \cdot \Gamma^{ij} = k^{ij} \cdot \nu_0 e^{-E_m^{ij}/k_B T}, \tag{3}$$

i.e. they are obtained by multiplying the rate Γ^{ij} of the $i \rightarrow j$ transition, times the number of possible ways in which this transition may occur, k^{ij} (multiplicity of equivalent transitions). These multiplicities solely depend on crystallographic structure and geometry of the cluster: $k^{12} = k^{13} = k^{54} = 6$; $k^{15} = k^{42} = k^{45} = k^{51} = 2$; $k^{21} = k^{24} = k^{34} = k^{4\infty} = k^{5\infty} = 8$; $k^{31} = k^{3\infty} = k^{43} = 4$. All the multiplicities are doubled taking into account the equal probabilities of both vacancies to jump for each transition. Multiplicities of not listed transitions k^{ij} are zero as they are impossible in the bcc-structure.

In Figure 5, we compare the results for the probability density of states corresponding to the AKMC simulations of Figure 4a, plotted versus time, with the numerical solution of Equations (2) at 300 K (solid black lines). We increased the statistics to 500 AKMC simulations to reduce the statistical fluctuations. The comparison requires a proper treatment of the AKMC simulation data, because time advances at a different pace in each simulation according to residence time algorithm. This happens because the Δt associated with each AKMC step is not constant, thus the same number of AKMC steps corresponds to a different time. When the statistical averaging is applied (as described in the figure caption), the AKMC results are directly comparable, and, in fact, in excellent agreement with the solution of the master Equations (2).

The probability that, in an infinitesimal time interval, the di-vacancy is found in a 2nn state is always the highest, followed by 1nn (about one order of magnitude lower) and, finally, 4nn (about two orders of magnitude lower). This result is fully consistent with the binding energies of Figure 2, i.e. with the thermodynamics embodied by the EIP, even though the migration mechanism favors the appearance of the 4nn state, as shown in Figure 4a. Analytically, under a few simplifying assumptions, it is possible to show that the solution of the master equations corresponds indeed

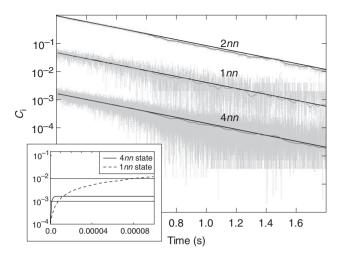


Figure 5. Probability density of di-vacancy states $C_i = N_i/(N_2(t=0))$ at 300 K as a function of time for the same bound states as in Figure 4, using barriers from the AM potential. N_i is the number of simulations in which the di-vacancy is found in the *inn* state within the considered $\Delta t < 10^{-5}$; $N_2(t=0) = 500$ is the total amount of the simulations, each starting from a di-vacancy in 2nn state. The dark gray lines are "horizontal" averages of the light gray ones over larger time intervals ($\Delta t \sim 3 \times 10^{-3}$ s). The solid black lines are the solutions of Equations (2). The inset (left bottom corner) zooms in the beginning of the 1nn and 4nn distributions.

to classical Boltzmann's statistics. For example, if we do not allow dissociation in Equation (2), the ratio between the concentrations of 1nn and 4nn di-vacancies after infinite time (obtained imposing that the derivatives on the left hand are zero), $C_4^{\infty}/C_1^{\infty}$, after neglecting C_3^{∞} and C_5^{∞} (which have been found to be very small) is

$$\frac{C_1^{\infty}}{C_4^{\infty}} \approx \frac{K^{42}K^{21}}{K^{12}K^{24}} \propto \exp\left[\frac{E_b^1 - E_b^4}{k_B T}\right],\tag{4}$$

where we have equated $E_{\rm m}^{24}-E_{\rm m}^{42}=E_{\rm b}^2-E_{\rm b}^4$ and $E_{\rm m}^{21}-E_{\rm m}^{12}=E_{\rm b}^2-E_{\rm b}^1$, the binding energies $E_{\rm b}^i$ being positive values (depth of the wells in Figure 2). This ratio, using AM binding energies, will be significantly larger than 1 for all temperatures of interest. On the other hand, it is clear also from Figure 5 that the C_1/C_4 ratio remains essentially constant, on average, at a value much larger than 1 (about 28, as has been verified), independently of the fact that the total di-vacancy population is dwindling. This means that the steady-state in terms of visited configurations and also time spent in them is reached almost instantaneously and that, correspondingly, the time spent in the 1nn state is always larger than in 4nn. Nonetheless, so long as the barriers are those predicted by the model Hamiltonian we have used, the mechanism of migration of the di-vacancy remains 2nn-4nn, i.e. the number of times the 4nn configuration is visited is significantly larger than for 1nn, even though the time spent in the former is shorter. This is implicitly demonstrated by the inset in the lower

left corner of Figure 5, which blows up the beginning of the curves. Since at the outset all di-vacancies are in the 2nn state, both 1nn and 4nn curves start from zero but, of the two, the 4nn one grows faster and reaches the steady-state earlier (before di-vacancies start to dissociate), in agreement with the faster kinetics dictated by the AM energy barriers of Figure 2.

We also performed AKMC simulations with the barriers that should be considered the most reliable ones, i.e. those obtained from DFT(PAW) calculations. In this case, the migration mechanism was somewhat different, namely a mixture of 2nn-1nn and 2nn-4nn exchanges.

4. Conclusions

In summary, we have shown how a kinetic path can be "thermodynamically counterintuitive", as a consequence of the relative value of the involved activation energies, while in fact fully respecting the laws of thermodynamics. If a proper calculation of all relevant activation energies is performed, the mechanism of migration of the di-vacancy in iron consists in an oscillation between not only 2nn and 1nn states, but also, largely, between 2nn and 4nn states, despite the fact that the 1nn state is the closest in energy to the fundamental 2nn state. Such a "thermodynamically counterintuitive" mechanism could not be predicted by a model explicitly linking the activation energies to the energy difference between initial and final state. The use of models in which the kinetics is explicitly linked to these energy differences [6,8,10] may therefore suggest mechanisms that, though thermodynamically acceptable, do not in fact occur. This emphasizes the importance of devoting great care and effort to a proper evaluation of activation energies, to ensure the accuracy of models describing the evolution of physical systems driven by thermally activated processes, possibly avoiding resorting to traditionally used heuristic equations.

Acknowledgements

This work was performed in the framework of the bilateral collaboration agreement between SCK•CEN and CNEA, sponsored by the Belgian Scientific Policy Office, under contract BL/52/A01. The DFT calculations were performed on the supercomputers at Centre de Calcul Recherche et Technologie (CCRT) in the framework of an EDF-CEA contract.

References

- [1] A. Chatterjee and D. Vlacho, J. Computer-Aided Mater. Des. 14 (2007) p.253.
- [2] K.A. Fichthorn and W.H. Weinberg, J. Chem. Phys. 95 (1991) p.1090.
- [3] Y. Le Bouar and F. Soisson, Phys. Rev. B 65 (2002) p.094103.
- [4] C.C. Fu, J.D. Torre, F. Willaime, J.L. Bocquet and A. Barbu, Nature Mater. 4 (2005) p.68.
- [5] P. Krasnochtchekov, R.S. Averback and P. Bellon, Phys. Rev. B 75 (2007) p.144107.
- [6] C. Domain, C.S. Becquart and J.C.V. Duysen, Mater. Res. Soc. Symp. Proc. 540 (1999) p.643.
- [7] S. Schmauder and P. Binkele, Comp. Mater. Sci. 25 (2002) p.174.
- [8] E. Vincent, C.S. Becquart, C. Pareige and C.D.P. Pareige, J. Nucl. Mater. 373 (2008) p.387.
- [9] F. Soisson and C.C. Fu, Phys. Rev. B 76 (2007) p.214102.

- [10] W.M. Young and E.W. Elcock, Proc. Phys. Soc. 89 (1966) p.735.
- [11] F.G. Djurabekova, R. Domingos, G. Cerchiara, N. Castin, E. Vincent and L. Malerba, Nucl. Inst. Meth. Phys. Res. B 255 (2007) p.8.
- [12] H.C. Kang and W.H. Weinberg, J. Chem. Phys. 90 (1989) p.2824.
- [13] F.G. Djurabekova, L. Malerba, C. Domain and C.S. Becquart, Nucl. Inst. Meth. Phys. Res. B 255 (2007) p.45.
- [14] A.V. Barashev, Phil. Mag. 85 (2005) p.1539.
- [15] K. Shastry, D.D. Johnson, D.E. Goldberg and P. Bellon, Phys. Rev. B 72 (2005) p.085438.
- [16] N. Castin, L. Malerba, G. Bonny, M. Pascuet and M. Hou, Nucl. Instr. Meth. Phys. Res. B267 (2009) p.3002.
- [17] J.L. Bocquet, Defect and Diffusion Forum 203-205 (2002) p.81.
- [18] J. Kuriplach, O. Melikhova, C. Domain, C. Becquart, D. Kulikov, L. Malerba, M. Hou, A. Almazouzi, C. Duque and A. Morales, Appl. Surf. Sci. 252 (2006) p.3303.
- [19] N.G.V. Kampen, The diffusion type, in Stochastic Processes in Physics and Chemistry, S. North Holland, Amsterdam, 2007, pp.273–287.
- [20] A.B. Bortz, M.H. Kalos and J.L. Lebowitz, J. Comp. Phys. 17 (1975) p.10.
- [21] G. Henkelman, G. Johannesson and H. Jonsson, Methods for finding saddle points and minimum energy paths, in Progress on Theoretical Chemistry and Physics, S.D. Schwartz, ed., Kluwer Academic, Dordrecht, 2000, pp.269–300.
- [22] G.J. Ackland, D.J. Bacon, A.F. Calder and T. Harry, Phil. Mag. A 75 (1997) p.713.
- [23] M. Mendelev, D.S.S. Han, G. Ackland, D. Sun and M. Asta, Phil. Mag. 83 (2003) p.3977.
- [24] G.J. Ackland, M.I. Mendelev, D.J. Srolovitz, S. Han and A.V. Barashev, J. Phys. Condens. Matter 16 (2004) p.1.
- [25] S.L. Dudarev and P.M. Derlet, Phys. Condens. Matter. 17 (2005) p.7097.
- [26] H. Jonsson, G. Mills and K.W. Jacobsen, Nudged elastic band method for finding minimum energy paths of transitions, in Classical and Quantum Dynamics in Condensed Phase Simulations, B.J. Berne, G. Ciccotti and D.F. Coker, eds., World Scientific, Singapore, 1998, pp.385–404.
- [27] C.S. Becquart, K.M. Decker, C. Domain, J. Ruste, Y. Souffez, J. Turbatte and J.C.V. Duysen, Radiat. Eff. Def. Solids 142 (1997) p.9.
- [28] G. Kresse and D. Joubert, Phys. Rev. B 59 (1999) p.1758.
- [29] D. Vanderbilt, Phys. Rev. B 41 (1990) p.7892.
- [30] G. Kresse and J. Hafner, J. Phys. Condens. Matter 6 (1996) p.8245.
- [31] G. Kresse and J. Furthmüller, Phys. Rev. B 54 (1996) p.11169.
- [32] C. Domain and C.S. Becquart, Phys. Rev. B 65 (2001) p.024103.
- [33] C.S. Becquart and C. Domain, Nucl. Instr. Meth. Phys. Res. B 202 (2003) p.44.
- [34] E. Vincent, C.S. Becquart and C. Domain, Nucl. Instr. Meth. Phys. Res. B 228 (2005) p.137
- [35] E. Vincent, C.S. Becquart and C. Domain, J. Nucl. Mater. 359 (2006) p.227.
- [36] J. Perdew, J.A. Chevary, S.H. Vosko, K.A. Jackson, M.R. Pederson, D.J. Singh and C. Fiolhais, Phys. Rev. B 46 (1992) p.6671.
- [37] S.H. Vosko, L. Wilk and M. Nusair, Canad. J. Phys. 58 (1980) p.1200.
- [38] H.J. Monkhorst and J.D. Pack, Phys. Rev. B 13 (1976) p.588.
- [39] P. Olsson, C. Domain and J. Wallenius, Phys. Rev. B 75 (2007) p.014110.
- [40] D.H. Tsai, R. Bullough and R.C. Perrin, J. Phys. C Solid State Phys. 3 (1970) p.2022.
- [41] G. Simonelli, R. Pasianot and E.J. Savino, Mat. Res. Soc. Symp. Proc. 291 (1993) p.567.
- [42] R. Chakarova, V. Pontikis and J. Wallenius, Development of Fe(bcc)-Cr many body potential and cohesion model, WP6 Delivery Report Nr.6, SPIRE project, EC contract no. FIKW-CT-2000-00058, 2002, Available from: www.neutron.kth.se/publications/ library/DR-6.pdf.